VIKING

CAMPING TRAILERS

VIKING

VIKING 🔮



Camping Made Easy

VIKING

VIKING TEARDROPS

ESCAPE 9.0 TD

Viking tent-style, pop-up hybrids feel much bigger inside, with a rear entry for easy access and unlike traditional teardrop models, you can stand upright and walk around in the living space. Unlatch, and the struts automatically lift the roof into position. These lightweight models are easy to tow by most cars, crossovers, and small SUVs and can be stored in a garage.

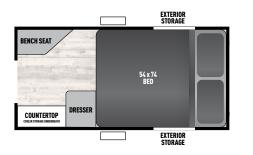


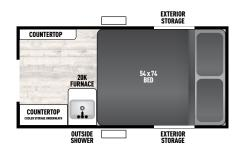
EXPRESS 9.0 TD UNDER 1,580 LBS./GARAGE-ABLE/SIDE MOUNT A/C

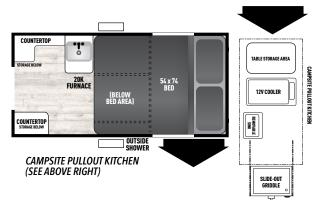


EXPLORE 9.0 TD UNDER 1,720 LBS./GARAGE-ABLE/SIDE MOUNT A/C



















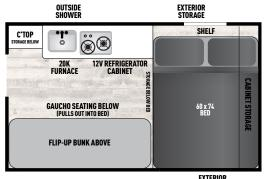
UNDER 2,400 LBS./EXTERIOR ENTRY DOOR

12.0 TD PRO

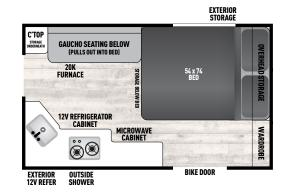
STANDARD

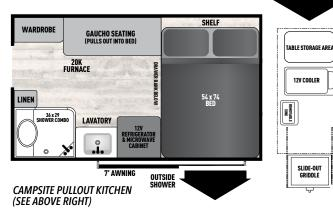
VIKING





EXTERIOR STORAGE













VIKING TEARDROPS - EXCLUSIVE FEATURES



A teardrop trailer you can stand up in! 6'-4" interior height.

FOUR LAYER INSULATED ROOF

BRACED FOR AIR CONDITIONING

1. ONE-PIECE SEAMLESS FIBERGLASS SKIN

2. LAUAN PLYWOOD UNDERLAYMENT

No one else includes the extra wood layer between the top skin and internal foam that provides stiffness and reduces the probability of damage due to hail, road debris, etc.

3. FOAM INSULATED ROOF STRUCTURE

4. VINYL COATED CEILING

Easy to clean and minimizes interior condensation. Roof vent is placed off to the side so the A/C can be center-mounted without having to remove the vent. This design allows you to have both the vent and A/C.



Charging station

Automatic electric lift actuators make set up quick and easy. Just push the power roof lift button!



The four heavy duty scissor-style stabilizing jacks extend and retract easily using your cordless drill and the provided drill bit



Includes 15" off road tires and spare. Flipped axle for off road trailer clearance. Easier to get to that off road campsite!







VIKING CAMPING TRAILERS

Value-added, Viking Ultra Light Camping Trailers are easy to tow and maneuver at 1,500 - 2,500 lbs. These technologically advanced camping trailers are an easy way to experience the RV lifestyle. With exclusive cable supported structured platform bed systems, we eliminated the need for bed support poles. Our dual drive winch system makes setting up quick and easy.

VIKING LS





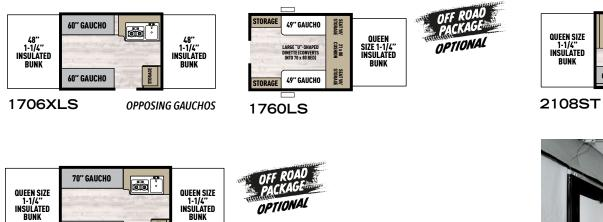
GAUCHO



QUEEN SIZE 1-1/4" Insulated Bunk

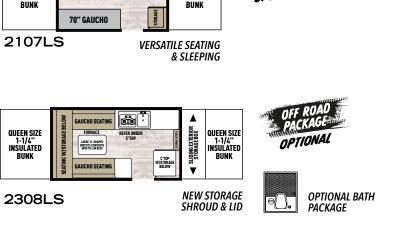
OPTIONAL

🔺 EXT. STORAGE 🕨



CASSETTE POTTI

. .



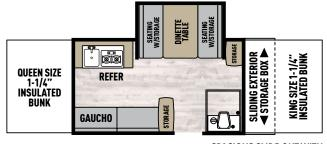


BUNK



VIKING LEGEND





2485SST

SPACIOUS SLIDE OUT WITH STANDARD BATH PACKAGE



Viking's Super Sliding Storage box enables full, easy accessibility even when the camper is set up (2485SST)



The E-Z one hand swing level galley (2485SST)



Bath Package – Modular Cassette Potti/ Shower Combo



2107LS



2108ST



VIKING CAMPING TRAILERS - EXCLUSIVE FEATURES

FOUR LAYER INSULATED ROOF

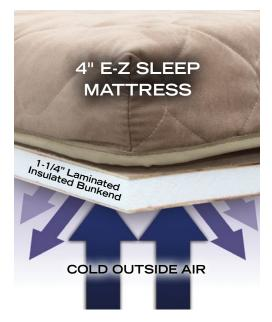
BRACED FOR AIR CONDITIONING

1. ONE-PIECE SEAMLESS FIBERGLASS SKIN

- 2. LAUAN PLYWOOD UNDERLAYMENT
- No one else includes the extra wood layer between the top skin and internal foam that provides stiffness and reduces the probability of damage due to hail, road debris, etc.
- **3. FOAM INSULATED ROOF STRUCTURE**

4. VINYL COATED CEILING

Easy to clean and minimizes interior condensation. Roof vent is placed off to the side so the A/C can be center-mounted without having to remove the vent. This design allows you to have both the vent and A/C.



0

Optional exterior griddle with Quick Connect hose



The E-Z Swing Stepper Door with hydraulic assist, operates in seconds and provides the largest, most stable step platform in the industry

Viking's one-piece, 5/8" floor structure is stronger than the industry's standard 1/2". Automotive undercoating protects from the elements. Congoleum residential grade Diamondflor with 100% adhesion adds beauty and durability indoors. extra large adjustable privacy panel to let in fresh air and sunlight. Ó VIKING Ο ALAC . 2

Viking's one piece entry door has an

Automotive-grade metal skin

INSULATED BUNKENDS

- Two times thicker than others
- Solid wood, steel reinforced frame, with 1" thick high density foam, and laminated wood panels top and bottom
- More stable bed end vs. chipboard or spliced plywood
- Insulation improves comfort and warmth



The four heavy duty scissor-style stabilizing jacks extend and retract easily using your cordless drill and the provided drill bit



Lounge/gaucho bed with reversible gaucho cushion



Charging station





EXCLUSIVE "GLIDE-N-LOCK" CABLE

This exclusive cable supported bed system eliminates the need for support poles under the beds. Simply pull out the bed, click and it's locked into place. under 30 seconds. A manual crank is also provided.



DUAL DRIVE WINCH

The easy-to-use dual drive winch and drill bit, with your cordless drill, raises or lowers the roof in under 30 seconds. A manual crank is also provided.

WIDE TRAC SUSPENSION BETTER SAFETY AND STABILITY ON THE ROAD

Widest stance of any folding camper
Improves towing safety and stability
Stronger axle beams than most competitors
Steel frame with E-coat protection



Power roof vent moves air like no other (N/A LS models)



Viking's exclusive J-Track door latch maximizes stability by eliminating the flimsy nylon turn buttons traditionally used in securing the door to the roof



The Goshen Stamping double-wide lifter system offers strength, stability and increased wind resistance

X-Cable technology adds additional stability to the roof and prevents over cranking of the roof

(Limited lifetime warranty)



Bed step

Fully accessible super sliding - storage compartment (2485SST)



Exterior leash clip

LED bunk end fan lights

SPECIFICATIONS

VIKING			
EXTERIOR	LS	EPIC	LEGEND
E-Coated Tubular Steel Frame	•	•	•
Dual Drive Winch	•	•	•
Heavy Duty Tongue Jack	•	•	•
Wide Trac Ultra Lube Spring Axle	•	•	•
Electric Brakes	•	•	•
Radial Tires	•	•	•
(4) Heavy Duty Scissor Style Jacks	•	•	•
Goshen Lift System	•	•	•
4-Layer Laminated Seamless Roof	•	•	•
Laminated Insulated Bed Platforms	•	•	•
Automotive Grade Metal	•	•	•
LED Exterior Lights	•	•	•
Diamond Plate Front & Rear Walls	•	•	•
E-Z Swing Stepper Door (N/A 1760QS)		•	•
One-Piece Screen Door	•	•	•
Prebraced for A/C	•	•	•
Exterior Wall Mount w/LP Quick Connect	•	•	•
VRX Sectionalized Tent	•	•	•
Non-Heated 4" Mats	•		
Blue LED Patio Lights	•	•	•
Super Sliding Storage			•
New Style Storage Lid & Shroud	•	•	•

	-		-
INTERIOR			
LED Int. Courtesy Lights (Floor)	•	•	•
Residential Laminated Countertops	•	•	•
Ultra Comfort 4" Heated Mattress		•	•
Ultra Comfort 4" High Density Cushion	•	•	•
Privacy Drapes		•	•
Glide-N-Lock Cable Supported Beds	•	•	•
E-Z Swing Galley w/Drawer			•
Deep Bowl Acrylic Sink	•	•	•
2-Burner High Output Range	•	•	•
Bathroom Package (Opt. 2308LS)			•
12V On-Demand Water Pump	•	•	•
Modular Cassette Potti (Opt. 2108ST)			•
Outside Shower		•	•
20,000 BTU Furnace	•	•	•
120 Watt/12V Refrigerator/ Freezer Cooler	•		
12V LED Interior Lights	•	•	•
LED Bunk Fan Lights	•	•	•

VIKING

POPULAR OPTIONS 13,500 BTU Air Conditioner LP Gas Griddle w/Bracket

POWER PACKAGE	ALL MODELS
12 Volt Outlet, USB Charging Port, Po Converter, Interior & Exterior 110 Vol Power Outlets, 12 Volt Power Fan, 7 Way Hook Ups	wer t

ESSENTIALS PACKAGE	LS
12VDC/110VAC Portable Fridge/Freezer, 20K BTU Furnace, Frame Mounted Stabilize Jacks Awning, Spare Tire & Carrier	r

Jacks, Awning, Spare Tire & Carrier, Outside LP Quick Connect, 20# LP Tank

ESSENTIALS PACKAGE	EPIC, LEGENDS
12V 1.7 cu. ft. Refer,20K BTU Furnac	e, Frame
Mounted Stabilizer Jacks, Awning, S	Spare Tire &
Carrier, Outside LP Quick Connect, 2	O# LP Tank

ESSENTIALS PACKAGE	1760LS
Frame Mounted Stabilizer Jacks, Sp	are
Tire & Carrier, Large U-Shaped Gouc	ho/Dinette
w/Storage, Removable Table w/Fold	ling Legs

VIKING		LS M	ODEL		EPIC	LEGEND
DIMENSIONS	1706XLS	2107LS	2308LS	1760LS	2108ST	2485SST
Interior Box Size	8'-6"	10′	12′	8'-6"	10'	12′
Travel Length	12'-11"	13'-2"	17'-9″	12'-2"	16'-10"	19′
Travel Height	56″	58″	58″	56″	58″	55″
Exterior Open Length	17'-11"	20'-5"	23'-5"	13'-6"	20'-9"	23'-5"
Interior Open Height	6'-10"	6'-10"	6'-10"	6'-10"	6'-10"	6'-10"
Sleeping Capacity	6	7	8	4	7	6
Front Sleeping Area	48" x 80"	58" x 80"	70″ x 80″	58" x 80"	58" x 80"	70" x 80"
Rear Sleeping Area	48" x 80"	54" x 80"	58" x 80"	N/A	58" x 80"	58" x 80"
Dinette Area	N/A	N/A	N/A	N/A	38" x 70"	41″ x 74″
"U" Dinette	N/A	N/A	80" x 70"	38" x 102"	N/A	N/A
Lounge Area	(2) 60"	(2) 70"	(2) 70"	N/A	24" x 70"	24" x 70"
Sofa Bed	N/A	N/A	N/A	N/A	34″ x 76″	N/A
Radial Tire Size	ST145R12	ST185/80R13	ST185/80R13	ST145R12	ST185/80R13	ST185/80R13
Tire Load Range	E	D	D	E	D	D
Hitch Weight (lbs.)	167	208	223	203	187	296
Axle Weight (lbs.)	1,338	1,576	1,962	1,355	1,667	2,403
UVW (lbs.)	1,642	1,801	2,204	1,577	1,863	2,840
Cargo Capacity (lbs.)	1,255	1,137	1,019	1,65	824	456
GVWR (lbs.)	2,897	2,938	3,223	2,942	2,687	3,296
Coupler Size	2″	2″	2″	2″	2″	2″
Fresh Water Tanks (Gal.)	16	23	23	16	23	23

*Weights shown are approximate. †Estimated average based on standard build optional equipment. All weights shown are in pounds. See back page for chart definitions.

• = Standard Features



AVAILABLE ON: • 2107 LS • 2308 LS • 1760LS

PACKAGE INCLUDES:

- 15" OFF-ROAD TIRES & SPARE
- LENGTH STABILIZING EXTENDED JACKS
- OFF-ROAD LIFTED AXLE
- GRAB HANDLE
- DOUBLE STEP



VIKING		9.0 TD			12.0 TD	
EXTERIOR	ESCAPE	EXPRESS	EXPLORE	DELUXE	MAX	PRO
E -Coated Tubular Steel Frame	•	•	•	•	•	•
Tire Sizes (Radius)	15"	15"	15"	15"	15"	15"
Heavy-Duty Tongue Jack	•	•	•	•	•	•
Wide Trac Ultra Lube Spring Axle	•	•	•	•	•	•
Electric Brakes	•	•	•	•	•	•
Spare Tire & Carrier	•	•	•	•	•	•
Steel Rims	•	•	•	•	•	•
(4) Heavy Duty Scissor Style Jacks	•	•	•	•	•	•
Laminated Fiberglass Roof	•	•	•	•	•	•
Automotive Grade Metal	•	•	•	•	•	•
LED Exterior Lights	•	•	•	•	•	•
One-Piece Screen Door	•	•	•	•	•	•
Aqua-Shield Tenting Material	•	•	•	•	•	•
Exterior Wall Mount LP Griddle	OPT	OPT	OPT	OPT	OPT	OPT
Flex Rod Tech Add-A-Room	OPT	OPT	OPT	OPT	OPT	OPT
Patio Light	•	•	•	•	•	•

INTERIOR

LED Interior Courtesy Lights (Floor)		•	•	•	•	•
100% Adhesion Residential Grade Linoleum	•	•	•	•	•	•
Residential Laminated Countertops	•	•	•	•	•	•
Ultra Comfort 4" High Density Cushions				•	•	•
Deep Bowl Acrylic Sink		•	•	•	•	•
2-Burner High Output Range				•	•	•
12V On Demand Water Pump		•	•	•	•	•
12V LED Interior Lights	•	•	•	•	•	•
5,000 BTU Air Conditioner	STANDARD	STANDARD	STANDARD	N/A	N/A	N/A
13,500 BTU Air Conditioner	N/A	N/A	N/A	OPT	OPT	OPT

*Weights shown are approximate. †Estimated average based on standard build optional equipment. All weights shown are in pounds. See back page for chart definitions.

• = Standard Features



PACKAGE INCLUDES: • 15" OFF-ROAD TIRES & SPARE • FLIPPED AXLE

VIKING		9.0 TD			12.0 TD	
DIMENSIONS	ESCAPE	EXPRESS	EXPLORE	XL	MAX	PRO
Interior Box Size	10'-2"	10'-2"	10'-2"	12'	12′	12'
Travel Length	14'-2"	14'-2"	14'-2"	17′-5"	17′-5"	17'-5"
Travel Width	6'-10"	6'-10"	6'-10"	7'-1"	7′-1"	7'-1"
Travel Height	6'-5"	6'-5"	6'-5"	7'-5"	7′-5"	7'-5"
Exterior Open Length	13'	13'	13'	13'-11"	13'-11"	13'-11"
Interior Open Height	6'-4"	6'-4"	6'-4"	6'-4"	6'-4"	6'-4"
Sleeping Capacity	2	2	2	3	3	3
Front Sleeping Area	54" x 72"	54" x 72"	54" x 72"	60" x 74"	54″ x 74"	54″ x 74"
Gaucho	N/A	N/A	N/A	74"	64"	64"
Radial Tire Size	ST235/75R15	ST235/75R15	ST235/75R15	ST235/75R15	ST235/75R15	ST235/75R15
Tire Load Range	D	D	D	D	D	D
Hitch Weight (lbs.)	150	172	245	220	220	340
Axle Weight (lbs.)	2,000	2,000	2,000	3,500	3,500	3,500
UVW (lbs.)	1,459	1,587	1,724	2,147	2,164	2,493
Cargo Capacity (lbs.)	691	585	521	1,573	1,556	1,347
GVWR (lbs.)	2,150	2,172	2,245	3,720	3,720	3,840
Coupler Size	2"	2"	2"	2-5/16"	2-5/16"	2-5/16"
Water Tank Size (Gal.)	N/A	16	16	27	27	27

9.0 ESCAPE PACKAGES	9.0 EXPLORE PACKAGES	12.0 MAX, XL, PRO PACKAGES
9.0 ESCAPE PACKAGE Interspring Mattress, LED Interior Lights, Roof Rack, Tinted Windows, Exterior Storage, Spare Tire & Carrier, Frame Mounted Stabilizer Jacks	9.0 EXPLORE PACKAGE Interspring Mattress, LED Interior Lights, Roof Rack, Tinted Windows, Exterior Storage, Spare Tire & Carrier, Frame Mounted Stabilizer Jacks, 20# LP Tank, Outside LP Quick Connect, 12VDC/110VAC Portable Refer/Freezer, 6 Gal. Water Heater, 20K BTU Furnace, Sink & Faucet, Water Pump, Water Tank, Exterior Hot & Cold Shower, A/C, Campside Pull-out Kitchen w/Griddle	12.0 ESSENTIALS PACKAGE Interspring Mattress, LED Interior Lights, Roof Rack, Tinted Windows, Exterior Storage, Spare Tire & Carrier, Frame Mounted Stabilizer Jacks, 20# LP Tank, Outside LP Quick Connect, 12 V 1.7 cu. ft. Refer, 6 Gal. Water Heater, 20K BTU Furnace, Sink & Faucet, Water Pump, Water Tank, Exterior Hot & Cold Shower, Microwave (n/a in XL), Campside Pull out Kitchen w/Griddle & 12VDC/110VAC Portable Refer/Freezer (Pro Only), Bunk Beds (XL only)
9.0 ESCAPE POWER PACKAGE 12 Volt Outlet, USB Charging Port, Interior & Exterior 110 V Outlets, 12 Volt Power Fan, 7-Way Hookups, Solar Prep	9.0 EXPLORE POWER PACKAGE 12 Volt Outlet, USB Charging Port, Interior & Exterior 110 V Outlets, 12 Volt Power Fan, 7-Way Hookups, Solar Prep	12.0 POWER PACKAGE 12 Volt Outlet, USB Charging Port, Interior & Exterior 110 V Outlets, 12 Volt Power Fan, 7-Way Hookups, Electronic Roof Actuators
N/A	OFF THE GRID SOLAR PACKAGE 200-Watt Solar Panel w/30 Amp Digital Solar Controller	OFF THE GRID SOLAR PACKAGE 200-Watt Solar Panel w/30 Amp Digital Solar Controller

OFF THE GRID SOLAR PACKAGES ARE STANDARD ON ALL TD'S EXCEPT 9.0 ESCAPE



CUSTOMER SATISFACTION

FOREST RIVER

BUY

LOCAL

www.ForestRiverBuyLocal.com

PRE-DELIVERY INSPECTION FACILITY

20,000 square feet of quality assurance. The bare essentials for a premium product. This state-of-the-art facility gives immediate daily feedback to production for quality assurance in every unit built.



VIKING RV **0**

580 West Burr Oak Street • P.O. Box 549 • Centreville, MI 49032 • 269-467-6321 To learn more about Viking RV and our products, visit **www.vikingrv.com**.

Interactive Mobile Manuals

Download our Forest River mobile app or visit our dynamic online manual to enhance your ownership experience. These interactive options provide incredible ease and insight into use, maintenance and enjoyment of your Forest River product. Ranging from "How-To" videos, pictures and illustrations of various components, systems and features, to fully searchable content and downloadable PDFs for individual component owner's manuals, answers are always just a click away. View the online manual at www.forestriverinc.com/ownersmanuals, or download our FREE app from the App Store or Google Play!

YOUR VIKING CAMPING TRAILER DEALER

LIMITED WARRANTY

LIFETIME 10 YEARS **5 YEARS 5 YEARS 5 YEARS 5 YEARS**

Please refer to www.vikingrv.com for complete warranty information.



Dexter[®] E-Z Lube[®] Axles

GVWR (Gross Vehicle Weight Rating) - is the maximum permissible weight of the unit when fully loaded. It includes all weights, inclusive of all fluids, cargo, optional equipment and accessories. For safety and product performance do NOT exceed the GVWR.

GAWR (Gross Axle Weight Rating) - is the maximum permissible weight, including cargo, fluids, optional equipment and accessories that can be safely supported by a combination of all axles.

UVW (Unloaded Vehicle Weight)* - is the typical weight of the unit as manufactured at the factory. It includes all weight at the unit's axle(s) and tongue or pin and LP Gas. The UVW does not include cargo, fresh potable water, additional optional equipment or dealer installed accessories.

*Estimated Average based on standard build optional equipment.

CCC (Cargo Carrying Capacity)** - is the amount of weight available for fresh potable water, cargo, additional optional equipment and accessories. CCC is equal to GVWR minus UVW. Available CCC should accommodate fresh potable water (8.3 lbs per gallon). Before filling the fresh water tank, empty the black and grey tanks to provide for more cargo capacity.

**Estimated average based on standard build optional equipment.

All information contained in this brochure is believed to be accurate at the time of publication. However, during the model year, it may be necessary to make revisions and Forest River, Inc., reserves the right to make all such changes without notice, including prices, colors, materials, equipment and specifications as well as the addition of new models and the discontinuance of models shown in this brochure. Therefore, please consult with your Forest River dealer and confirm the existence of any materials, design or specifications that are material to your purchase decision. ©2023 Viking Recreational Vehicles, a Division of Forest River, Inc., A Berkshire Hathaway company. All Rights Reserved. 2/23



Camping Made Easy

